

APT SERIES SUPERTWEETERS HORN FLARES AND WAVEGUIDES ADAPTERS AND HARDWARE DRIVER AND HORN COMPATIBILITY CHART

From high quality compression drivers, to well-designed horn flares, waveguides and crossovers, Eminence has an HF device to complete your loudspeaker system.

APT SERIES SUPERTWEETERS

With the exception of the APT:30, all other APT horn flares are available separately for use with any 1" exit driver with 1 3/8" ext. thread.





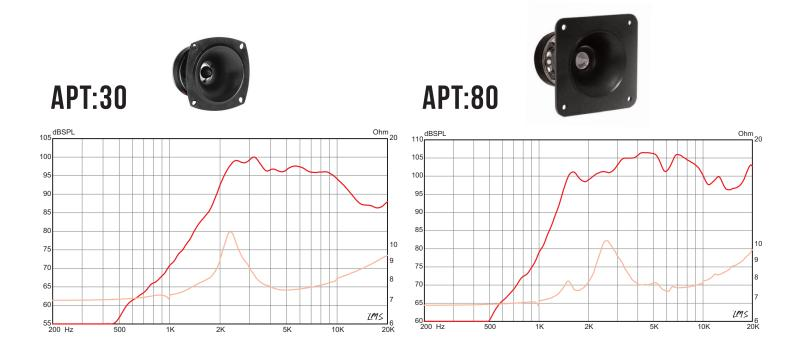




	APT:30	APT:80	APT: 150	APT:200
Description	Horn loaded tweeter	APT:50 Driver with APT:80S Horn	APT:50 Driver with APT:150S Horn	APT:50 Driver with APT:200S Horn
Туре	Conical	Conical	Constant Directivity	Bi-Radial
Throat Size	1.0", 25.4 mm	1.0", 25.4 mm	1.0", 25.4 mm	1.0", 25.4 mm
Dispersion	80° Conical	80° Conical	100 x 50	90 x 90
Power Rating	10 W (AES)	35 W (AES)	35 W (AES)	35 W (AES)
Nominal Impedance	8 Ω	8 Ω	8 Ω	8 Ω
Minimum Impedance	7.5 Ω @ 5 kHz	7.3 Ω @ 6 kHz	7.7 Ω @ 6 kHz	7.3 Ω @ 6.1 kHz
Sensitivity	93.4 dB (116.5 max)	102.3 dB	102.4 dB	103 dB
Resonance	2.2 kHz	1.5 kHz	2.7 kHz	2.6 kHz
Usable Frequency Range	3.5 kHz – 20 kHz	3.5 kHz – 20 kHz	3.5 kHz – 20 kHz	3.5 kHz – 20 kHz
Recommended Crossover	3.5 kHz / 12 dB	3.5 kHz / 12 dB	3.5 kHz / 12 dB	3.5 kHz / 12 dB
Voice Coil Diameter	0.5", 12.7 mm	1.0", 25.4 mm	1.0", 25.4 mm	1.0", 25.4 mm
Voice Coil Former	Aluminum	Kapton	Kapton	Kapton
Diaphragm Material	Mylar	Phenolic	Phenolic	Phenolic
Magnet Composition	Ferrite	Ferrite	Ferrite	Ferrite
Width/Height/Depth	2.61 x 2.61 x 1.78 in., 66.2 x 66.2 x 45.2 mm	3.40 x 3.40 x 3.70 in., 86.4 x 86.4 x 94.0 mm	7.60 x 4.50 x 5.10 in., 193.0 x 114.3 x 129.5 mm	5.90 x 6.00 x 6.30 in., 149.9 x 152.4 x 160.0 mm
Cut-out	2.31 x 2.31 in., 59 x 59 mm	3.15 x 3.15 in., 80 x 80 mm	6.7 x 3.4 in., 170 x 86 mm	4.3 x 4.3 in., 109 x 109 mm
Weight	0.4 lb., 0.18 kg	1.80 lb., 0.82 kg	1.90 lb., 0.86 kg	2.50 lb., 1.13 kg
Material	ABS	ABS	ABS	ABS

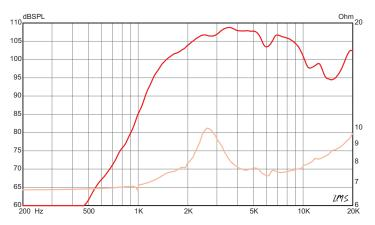
APT SERIES SUPERTWEETERS

Frequency Response and Impedance curves*



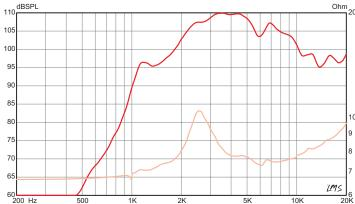


APT: 150





APT:200



^{*} Multiple units exceed published ratings evaluated under EIA 426A specification while tested in a free-air, non-temperature-controlled environment. Multiple compression drivers exceeded published ratings evaluated under EIA-426A or AES specification while mounted on Eminence's H290, H290S, or H2EA horn in a non-temperature-controlled environment.

The average output across the usable frequency range when applying 1W/1m into the nominal impedance i.e: $2.83V/8\Omega$, $4V/16\Omega$. Eminence response curves are measured under the following conditions: All speakers are tested at 1W/1m using a variety of test set-ups for the appropriate impedance | LMS using 0.25'' supplied microphone (software calibrated) mounted 1m from wall/baffle | 2 ft. x 2 ft. baffle is built into the wall with the speaker mounted flush against a steel ring for minimum diffraction | Yamaha P3500S amplifier | 2700 cu. ft. chamber with fiberglass on all six surfaces (three with custom-made wedges). Compression drivers were tested using a 2ft x 2ft baffle built into the wall with horn front mounted.

Prices, specifications and product cosmetics are subject to change without notice.

HORN FLARES AND WAVEGUIDES

The APT:80S, 150S, and 200S horn flares on page 1 are available separately for use with any 1" exit driver with 1 3/8" ext. thread.







	WG 10	LA-WG10 NEW	LA-WG14 NEW	
Туре	Waveguide	Waveguide	Waveguide	
Throat Size	1.0", 25.4 mm	1.0", 25.4 mm	1.4", 35.6 mm	
Attachment Method	Bolt-on	Bolt-on	Bolt-on	
Dispersion	70 x 60	140 X 15	140 x 15	
Recommended Crossover	1.4 kHz	1.8 kHz	1 kHz	
Width/Height/Depth	11.6" x 8.6" x 4.5", 295 x 218 x 114 mm	3.5" x 4.4" x 4.4", 89 x 112 x 112 mm	5.2" x 6.4" x 7.1", 131 x 163 x 181 mm	
Cut-out	10.4 x 7.4", 264 x 188 mm	1 x 4", 25.4 x 102 mm	1 x 6", 25.4 x 152.4 mm	
Weight	1.10 lb., 0.50 kg	0.96 lb., 0.43 kg	2.5 lb., 1.13 kg	
Material	ABS	Aluminum	Aluminum	









	H290S	H14EA	H2EA	BH410
Туре	Radial	Exponential	Exponential	Exponential
Throat Size	1.0", 25.4 mm	1.4", 35.6 mm	2.0", 50.8 mm	1.0", 25.4 mm
Attachment Method	Screw-on (Bolt-on H290B)	Bolt-on	Bolt-on	Screw-on
Dispersion	90 x 40	60 X 40	60 x 40	60 x 60
Recommended Crossover	1.0 kHz	600 Hz	700 Hz	1.2 kHz
Width/Height/Depth	11.7" x 6.6" x 6.6", 297.2 x 167.6 x 167.6 mm	12.60" x 7.50" x 7.90", 320 x 190.5 x 200.7 mm	12.4" x 7.3" x 6.1", 315 x 185.4 x 154.9 mm	5.59" x 5.59" x 4.38", 142 x 142 x 111.3 mm
Cut-out	9.7 x 4.9", 246 x 124 mm	11.3 x 6.1", 287 x 155 mm	11.3 x 6.3", 287 x 160 mm	3.56 x 3.56", 90.4 x 90.4 mm
Weight	1.10 lb., 0.50 kg	4.80 lb., 2.18 kg	4.90 lb., 2.22 kg	0.35 lb., 0.16 kg
Material	ABS	Aluminum	Aluminum	ABS

ADAPTERS, HARDWARE AND COMPATIBILITY CHART

ADAPTERS



B2S-A Aluminum adapter converts bolt-on driver to accept a screwon horn. 2x 1/4-20 or 3x M6 driver to 1 3/8" 18 thread horn.



S2B-A Aluminum adapter converts screw-on driver to accept a bolt-on horn, 1 3/8" 18 ext. driver to 2x 1/4-20 or 3x M6 horn.

CABINET HARDWARE



TOP HAT-CH

Adjustable-angle speaker stand receptacle for loudspeaker boxes. Vertical angle can be adjusted in 4° increments to +/- 18°. Fits SPS56B and most other standard speaker stands. Internal Ø 36mm. Max weight 55.1 lbs., 25 kg. Black polyamide. Patent pending.

DRIVER AND HORN COMPATIBILITY					
DRIVER	HORN OPTION		DRIVER	HOR	
N314T-8	H14EA		ASD:1001S NSD:2005S	APT	
	LA-WG14			APT	
N320T-8 PSD:3006	H2FΔ			H29	
APT:50	APT:80S				
	APT:150S			SST	
	APT:200S			WG-	
	BH410			LA-\	
	H290S	ASD:1001B N151M-8		APT (Bracii with P	
	SST1 **		NSD:2005B PSD:2002B		
	WG-10 **	PSD:2013B		H29	
	LA-WG10 **			SST	
PSD:2002S PSD:2013S	APT:200S*			WG	
1 03.20 100	H290S*			LA-\	

111	ICUMPATIBILITY				
	DRIVER	HORN OPTION			
	ASD:1001S NSD:2005S	APT:150S*			
		APT200S			
		H290S			
		BH410			
		SST1 **			
		WG-10 **			
		LA-WG10 **			
	ASD:1001B N151M-8 NSD:2005B PSD:2002B	APT:150S *** (Bracing recommended with PSD drivers)			
		APT200S *** (Bracing recommended with PSD drivers)			
	PSD:2013B	H290B			
		SST1			
		WG10			
		LA-WG10			

ISO-5 5" ISOLATION BOX







The ISO-5 isolation box provides a quick and cost-effective solution for chambering a 5" open-frame speaker. The molded ABS construction offers a durable and lightweight option for eliminating interference from larger woofers mounted in the same enclosure. Ideal for pro audio, MI, installed sound, and car audio applications.

MATERIAL	ABS
WEIGHT	0.2 lbs, 0.09 kg
DEPTH	3.25", 82.6 mm
MAJOR DIAMETER	5.31", 135.0 mm
FLAT TO FLAT DIAMETER	4.80", 121.9 mm
CUT-OUT	4.56", 115.8 mm